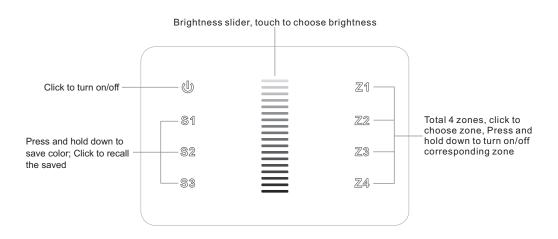
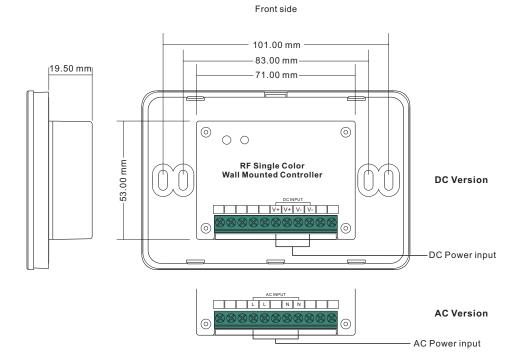


Important: Read All Instructions Prior to Installation

Function introduction





Back side

Product Data

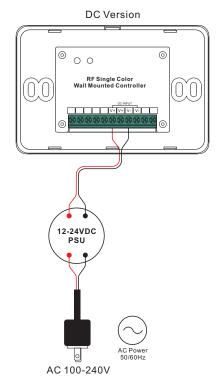
	DC Version	AC Version
Output Signal	RF signal	RF signal
Power Supply	12-24VDC	100-240VAC
Power consumption	20 mA	20 mA
Operating temperature	0-40°C	0-40°C
Relative humidity	8% to 80%	8% to 80%
Dimensions	120x80x29.1mm	120x80x29.1mm

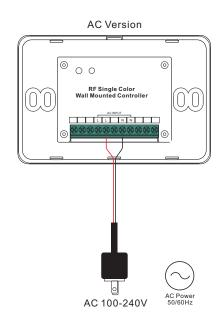
- Touch sensitive
- Glass interface(white & black)
- Control single color
- · Control 4 zones synchronously and separately
- Compatible with all universal series RF receivers, radio frequency: 869.5/434MHz
- Waterproof grade: IP20

Safety & Warnings

- DO NOT install with power applied to device.
- DO NOT expose the device to moisture.

Wiring diagram

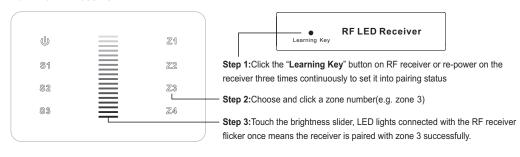




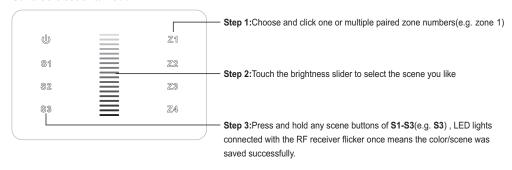
Operation

- 1. Do wiring the wall panel & RF receiver according to wiring diagram (please refer to the instruction of RF receiver that you would like to pair with)
- 2. Power on, then touch the button 🖐 to turn on the controller, indicator of the controller turned blue

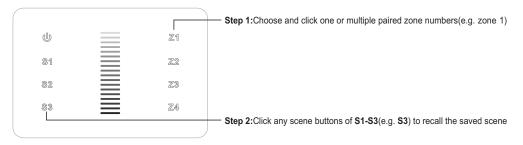
Pair with RF receiver



Save color/scene/mode



Recall the saved colors/scenes



Installation

